

### **Data Patterns (India) Limited**

Investor Presentation Q2FY24

**November 2023** 



### Disclaimer



This presentation and the accompanying slides (the "Presentation"), which have been prepared by Data Patterns (India) Limited (the "Company") solely for the information purposes and do not constitute any offer, recommendation or invitation to purchase or subscribe for any securities and shall not form the basis or be relied on in connection with any contract or binding commitment whatsoever.

Certain statements in this presentation concerning our future growth prospects are forward looking statements which involve a number of risks and uncertainties that could cause actual results to differ materially from those in such forward-looking statements. The Risk and uncertainties relating to the statements include, but are not limited to, risks and uncertainties regarding fiscal policy, competition, inflationary pressures and general economic conditions affecting demand / supply and price conditions in domestic and international markets. The company does not undertake to update any forward –looking statement that may be made from time to time by or on behalf of the company.

This Presentation has been prepared by the Company based on information and data which the Company considers reliable. This Presentation may not be all inclusive and may not contain all of the information that you may consider material. Any liability in respect of the contents of, or any omission from, this Presentation is expressly excluded. The Company does not make any promise to update/provide such presentation along with results to be declared in the coming years.

### **CMD's Comment on Q2FY24 Performance**





Mr. Srinivasagopalan Rangarajan Promoter, Chairman & Managing Director

"We are happy to announce strong revenues and order inflow for Q2 and H1FY24. Revenues in Q2 were in-line with our expectations and grew 23% YoY to Rs 1,083 mn. The order book also saw growth, reaching Rs. 10bn while order inflows stood at Rs 1,445mn during Q2. We are committed to continued investments in product development to capitalize on the larger opportunities coming in through Defence programme run by GOI."

### **Q2FY24 Highlights**



Strong order book as on 30th Sep 2023 at Rs 10bn

Revenue grew 23%YoY to Rs 1,083 mn EBITDA showed 35% growth at Rs 408 mn

Order inflow in Q2FY24 of Rs 1,445 mn

Gross Margins at 69% and EBITDA Margins at 38%

PAT at Rs 338 mn, 61% increase YoY

**Strong Balance Sheet; Net Debt Free Company** 

Revenue CAGR: 28%; EBITDA CAGR: 46% over FY19-FY23

Return Ratios - RoE and RoCE at 14.4% and 30.6% TTM respectively without considering QIP funds

Cash, Bank and Investments-Rs 6,033 mn

Started using QIP funds for new product developments in Radar, EW, Communication and satellite

Export Revenue at Rs 16 mn and Export Order Inflow at Rs 393 mn

#### **Growth Drivers:**

- Created additional world class infrastructure to deliver complete systems
- Government policies for Make in India
- Investment in complete products through QIP Proceeds

### What We Look to Achieve in Next Two Years



- Targeting larger opportunities in Radar, EW,
   Communication Systems and Satellite
   business
- Expects to be a major participant for Rs20-30 bn worth of contracts in the next 3-4 years
- Efficient execution to promote operating leverage; Should drive strong EBITDA and PAT margins
- Exploring further opportunities in export market; Working in collaboration with domestic players

Strong Topline Growth: 25%+ CAGR

Sustainable High Margins: ~ 35-40%

Maintain Net Debt Free Status

Maintain Strong Order Pipeline

High Returns to Shareholders: ROE and RoCE - 20%+

## Strategy for next phase of growth



#### **Model to Proprietary Product Development**

#### **MOD Business**





Leverage existing competencies to mitigate product development risk



Compete in areas with Foreign OEM presence



**Complete systems** 





MOD tenders open to industry GOI committed to buy from Indian companies Increasing Indigenization



#### Revenue Scalability and Sustainability

Potential to bid for larger full systems contracts Re-use developed products for global expansion/ multiple programmes



#### **Better Margins**

Cost advantage given products developed in India

#### **Key Differentiators for Data Patterns**

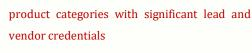
#### · Leveraging existing competencies across target **Capabilities**

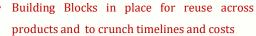












Leveraging existing competencies

· Focus on Key product categories with significant presence i.e Nano/Micro Satellites Radars, ESM and Communication systems



#### Make in India Advantage



#### Alternative to foreign OEM products

- Cost advantage compared to players who may have to collaborate with foreign **OEMs**
- Better pricing can lead to better win rates
- Products developed in India better PWIN

## **Focus on Key Product verticals**



#### **Product**

**Satellite** 

#### **Demonstrated Capabilities**

#### **Potential Opportunity**

- Designed and launched compete satellite in India
  - Capabilities to design payloads like ESM, Imaging (RF and ESM), other remote sensing, others
  - Comprehensive exposure to Ground stations including Radars and Command control, high speed communication links, etc
  - Implemented capabilities for large satellites

- Large market for Defence and LEO satellites (Domestic as well as International)
- Focus on Micro Satellites
- Being Made in India its cost effective

#### Existing Successful development







Antenna Tower



Satellite Integrated Testing



Satellite Internal View



Thapsat Satellite



#### **Radars**

- Designed building blocks to complete radars systems in India
- Re-use already developed building blocks to meet timelines
- Building Blocks in Signal Processing, Antenna, Transmit/Receive modules, etc.
- VHF, S, C and X Band, Gimbal, algorithms, Radar display, consoles, etc

- Focus on Fire Control Radars, X-Band Radars and smaller Radars for UAVs
- Cost competitive with in-house IP
- Export Potential

Existing Successful development



Single Board Computer-Next Gen



Wide Band Digital Receiver



DTRM



Antenna PCB



intenna Assembly fixture

### **Focus on Key Product verticals**



#### **Product**

#### **Demonstrated Capabilities**

#### **Potential Opportunity**



### Electronic Surveillance & Monitoring

- Developed state of the art ESM Receivers from 1MHz to 40GHz
- Both COMINT and ELINT including DF can be used in
  - Truck Mounted Systems / UAV Based ESM Systems
  - POD based jammers / Comm Jammers / Stand Off Jammers
- Potential large market with future tenders
- Requirement across Army, Air Force and Navy

Existing Successful development







ELINT DF System



V/U/SHF Monitoring Receiver



VHF/UHF/SHF Receiver Processor Exciter



5 Channel Search Receiver



## Communication Systems

- Developed SDR Platform for
  - Fighter Aircrafts
  - Radio Relay for Airborne Platforms/UAVs
  - Radio Relays

- Military Radars, Radio Relays, etc. are being procured under emergency Fast Track procurement
- Large volume requirements
- Requirement across Army, Navy and Air Force

Existing Successful development



Communication / Data Link



Programmable Radio Hardware Platform Type I & II



Radio Relay

### **Order Book Buildup in Q2FY24**



### Order book as on date is Rs 10,032mn



Current order book Rs. 10,820 mn including the orders negotiated converted

We are participating in large value tenders with MoD under Make 1 and 2 categories.



## **Q2FY24: Financial Performance**

Particulars (Rs. Mn)	Q2FY24	Q2FY23	YoY(%)	Q1FY24	QoQ (%)	H1FY24	H1FY23	YoY (%)
Revenue from Operations	1083	882	22.8	897	20.7	1,980	1,565	26.5
Gross Profit	747	572	30.7	575	30.1	1,322	1,014	30.4
Gross Profit Margin (%)	69.0	64.9	413bps	64.1	494bps	66.8	64.8	40bps
EBITDA	408	300	35.7	279	46.8	686	514	33.5
EBITDA Margin (%)	37.6	34.1	350bps	31.0	670bps	34.6	32.8	180bps
Depreciation / Amortization	30	21	42.9	28	7.1	60	41	41.5
EBIT	377	279	34.6	250	50.8	627	473	32.6
EBIT Margin (%)	34.8	31.8	300bps	27.9	690bps	31.7	30.2	150bps
Other Income	108	19		116	-6.9	224	36	
Finance Cost	23	12	91.7	17	35.3	40	28	42.9
PBT	463	287	61.4	349	33bps	812	481	68.9
Tax expense	125	76	64.5	90	38.9	215	128	68.0
Profit(Loss)for the period	338	211	60.2	258	30.5	596	353	69.1
PAT Margin (%)	31.2	23.9	737bps	28.8	235bps	30.1	22.5	770bps
EPS (Rs)	6.0	4.1		4.6		10.6	6.8	 

## **Revenue: Increased 23% in Q2FY24**



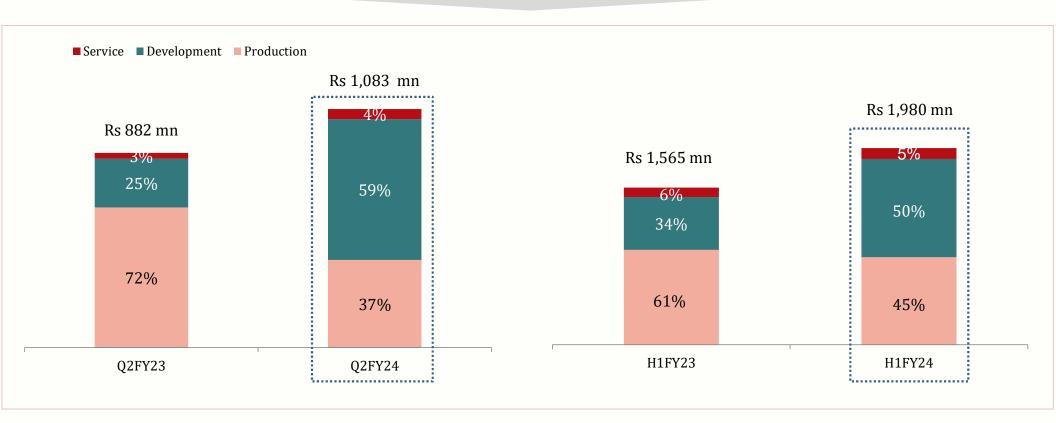
### Revenue - Q2FY24 and H1FY24



### **Diversified Revenue Profile**

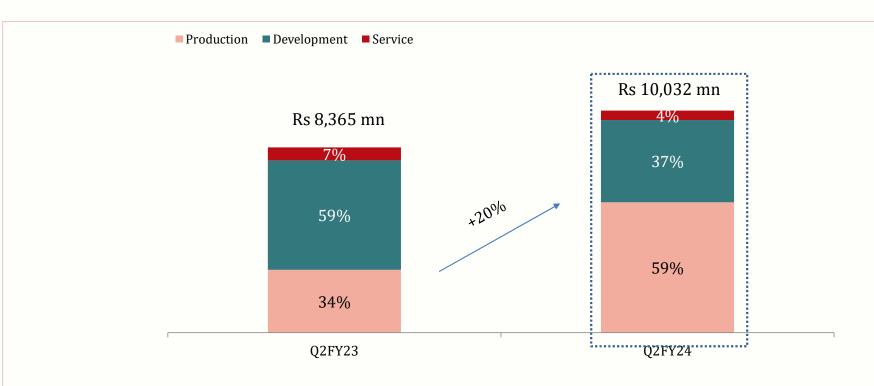


### Revenue growth across all the three categories



### **Consistent Order Book Growth**





- Developmental contracts/order book translates to strong production revenues
- Company is focussing on growth driver for medium and long term by taking several development contracts.

## **Q2FY24: Revenue Breakup**

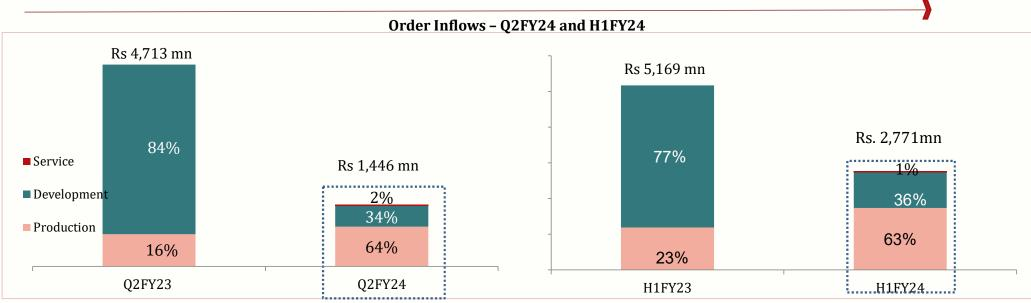


Product	Rs mn
Radar	745
EW	187
Avionics	84
AMC	47
ATE	18
Naval	3
Total	1,083

Customer	Rs mn
DRDO	615
MoD	291
DoS	77
HAL	57
Export	16
BrahMos	14
BEL	10
Others	2
Total	1,083

## **Strong Order Inflow**





#### Major order received in Q2FY24

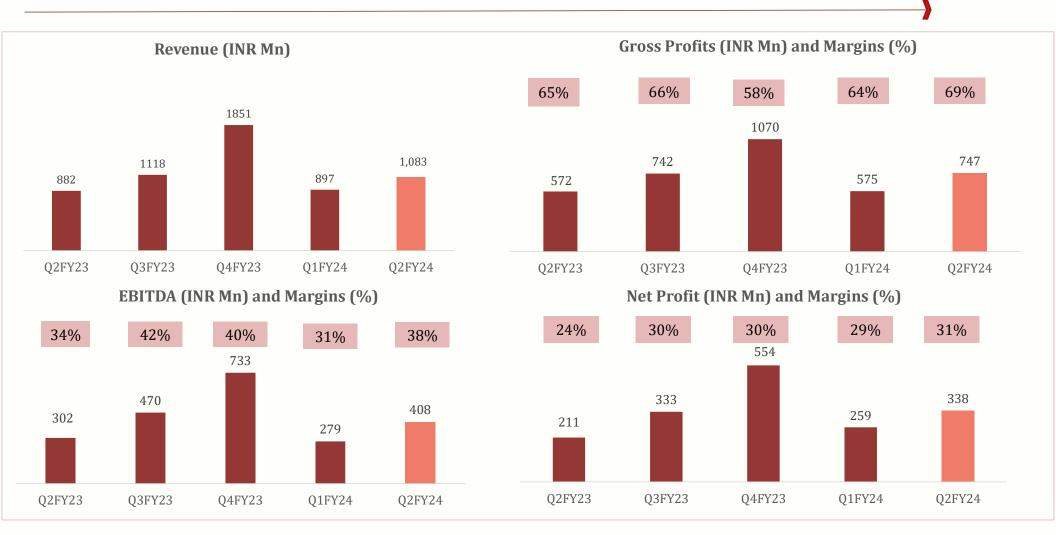
Product	Customer	Order Type	Value (Rs mn)
Avionics	HAL	Production	447
Radar	Export	Development	389
Radar	BEL	Production	321
Avionics	ADA	Production	64

#### Major order received in H1FY24

Product	Customer	Order Type	Value (Rs mn)
Avionics	HAL	Production	447
EW	DRDO	Development	362
Radar	Private	Production	357
Radar	Export	Production	327
Radar	BEL	Production	321
Radar	Export	Development	389
EW	DRDO	Development	137

## **Robust Performance: Supported by Strong Financials**





# Data Patterns - One of the fastest growing companies in the Defence and Aerospace Electronics sector in India...



Among the few vertically integrated defence and aerospace electronics solutions providers catering to the indigenously developed defence products industry

	mase				
1	Vertically integrated defence and aerospace electronics solutions with end to end capabilities and a large addressable market	Defence & Aerospace	35+ Years of experience		
2	Focused on in-house development and manufacturing facilities led by innovation and design and development efforts	Design to Delivery	Products supplied for programmes LCA-Tejas, Light Utility Helicopter, BrahMos missile		
3	Beneficiary of shifting procurement trends in Defence – Aatma Nirbhar Bharat , Make in India, new defence acquisition policies among others	TAM of USD 4.65 bn by 2030 growing at CAGR – 9% from 2020*	Increasing indigenization, Domestic defence procurement, Higher share of electronics in warfare		
4	Diversified order book with marquee customers along with state of the art manufacturing facilities	<b>Rs. 1,787 mn</b> Order book as of Apr'18	Rs. 10,032 mn Order book as on Sep'23		
5	Experienced management team and skilled workforce	Many senior personnel associated with Company for more than 2 decades	1,277 employees with more than 825 qualified engineers		
6	Excellent Revenue growth in FY23 with margins at normal expected level, EBIDTA margin, ROCE and ROE (FY23) amongst key Indian defence and aerospace companies	28% Revenue CAGR (FY19-FY23)  62% Gross Margin% (FY23)  (FY23)  38 EBITI (FY23)	DA%   P CE (EV22)   P E (EV22)		

One of the fastest growing companies in the Defence and Aerospace Electronics sector in India

<sup>\*</sup>addition of market size of specific industries from the DRHP

<sup>\*\*</sup> Without considering QIP funds raised in March, 2023

## **Evolving as a product company with a strong lineage**





Leading to **development of multiple products in-house** over the years

- Developed a Fire Control System for Brahmos
- Developed Glass Cockpit Displays / Avionics
- Designed & developed the launch pad countdown system
- · Designed and developed Primary Surveillance Radar
- Developed ESM<sup>1</sup> receivers, Satellite and Ground Station

3 Decades of experience in defence & aerospace industry





Focused on in-house development with end to end design capabilities

- Producing 1,000+ building blocks that can be used on multiple end systems
- Development of complete systems / sub-systems across platforms - space, air, land and sea



Investment in **infrastructure and people** to scale up

- Rs 450 Mn spent on the new facility; Fully operational
- To double manufacturing space and infrastructure
- Hired 250+ employees in FY23



Product portfolio expansion leveraging existing building blocks

- Build on current product portfolio in areas such as
  - Radar

**Way Forward** 

- Satellites
- Electronic Surveillance & Monitoring (ESM)
- Communication
- Develop capabilities for large order sizes



IPO: Dec 2021 Various **product wins and healthy build up of order book** 

- Breakthrough in end to end radar integration Rs 3.6 bn order to develop space surveillance radar for DRDO
- Tender wins competing against large public as well as private Indian defence and industrial conglomerates
- L1 in Dornier Upgrade program in Radar and ESM
- Order book of Rs 8,880 Mn as of Dec-22

1. Electronic Surveillance & Monitoring

## Competencies built over the past 30+ years



#### Reusable building blocks

#### **End-to-end capabilities**

Produces 1,000+ building blocks that can be used on multiple end systems in defence and aerospace



Building blocks have laid the foundation of own products



Setup the complete system from building blocks, designed in-house with IP



Spreading out the development costs over multiple programmes



COTS Components are fast becoming the building blocks of defence equipment

Among the few Indian company having design capabilities across the entire spectrum of strategic aerospace and defence electronics solutions  $^{1}$ 



In-house Design to Delivery

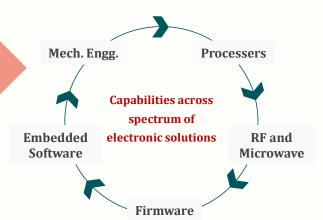


Complete systems / subsystems



- space, air, land and sea

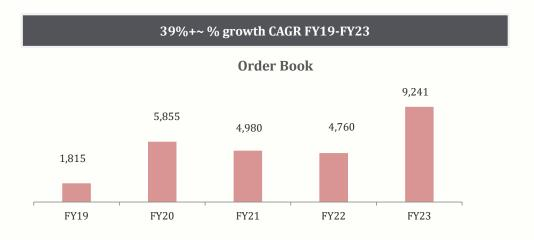
Capabilities built over 3 decades

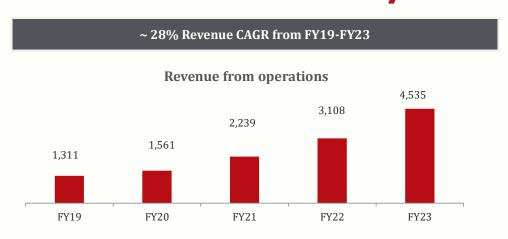


1. Basis F&S report on "Defence and Space Market" dated 29 November 2021 as included in the RHP

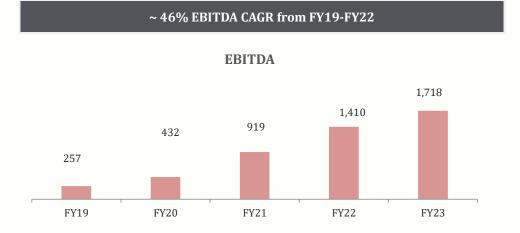
# DATA PATTERNS

### With a Consistent Track Record of Profitable Growth







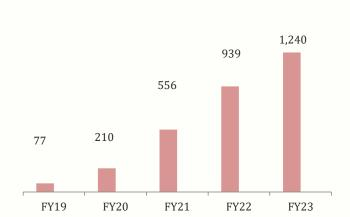


## **Growing Profitability**



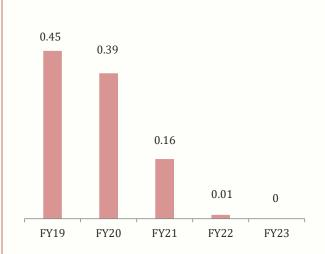
#### **Improving PAT**

Rs mn



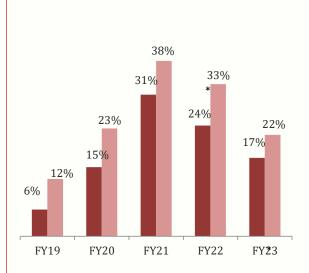
#### Lower debt levels/leverage

#### **Debt-Equity ratio**



### Improving ROE and ROCE

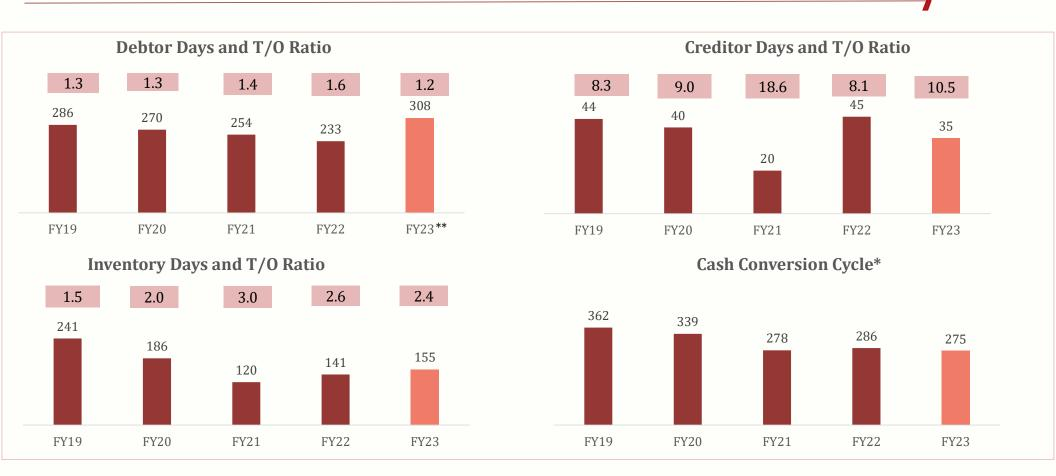




\*Without considering QIP funds raised in March, 2023

## **Well Managed Working Capital**





<sup>\*</sup>Cash conversion days are after adjusting advance received from customers

<sup>\*\*</sup>Company has realized Rs. 1,126 Mn in Q1FY24 out of March receivables

# Through Well-Invested and State of the Art Manufacturing Facilities



#### ~ 8.56 Acres

Of land including the new land acquired in Aug 22 in Chennai, SIPCOT area

~ 200,000 sq. ft

Aggregate of built up area of manufacturing facility

#### ~1.72 acres

Land for proposed expansion



## **Environmental Certification**

- JSS5555
- MIL-STD-461
- MIL-STD-810 including for Highly Accelerated Life Test / Highly accelerated stress screening.

#### Key features of manufacturing facility

- ✓ 100,000 class clean room
- ✓ Electronic assembly facility
- ✓ BGA repair work station with display
- ✓ Manual soldering certified to Space grade standards
- ✓ EMS assembly capacity of 600 boards per day
- ✓ Capability to handle complex boards with 22 layer, 6k components and 21k solder points
- Dedicated 70 work stations for testing modules and small systems
- ✓ Harness preparation of 2k points per day
- ✓ 20 Dedicated Mechanical assembly stations to assemble small and large systems

and various others...

## Our systems and processes are subject to periodic audit by customer such as

- ✓ Indian Government Space Organization
- ✓ Hindustan Aeronautics Limited (HAL)
- ✓ Other Government departments

#### Manufacturing facility at Chennai, India











- Large Systems Integration Hangar
- Complete Radar Integration
- · Electronic Warfare Vehicle Integration
- · Additional Test Facility
- Augmented Environmental Test Infrastructure

- Augmented Design & Development Facility
- Additional Space For Design and Development Resources
- · Clean Room for Satellite Integration
- Additional EMS Line
- · Multi Ton material handling



EMS Line



Multizone Reflow Oven



X ray inspection system

## **Diverse Product Offering**



Category	Select Product offerings	Category	Select Product offerings
Commercial off the shelf (COTS)	COTS modules designed in context of reusable building blocks for building Military  Electronics systems with a quick turnaround time  VPX Multi core SBC  VPX Zynq MPSoC based Quad Core  High Density DIU	BrahMos Programme	<ul> <li>Fire control systems</li> <li>Mobile autonomous launcher</li> <li>Airborne launcher and</li> <li>Other electronic systems         Air Version Launcher for Brahmos Sukhoi-30         Missile Checkout System     </li> </ul>
Avionics	Avionics displays used on:  Light Utility Helicopter Cockpit display  Light Combat Aircraft ("LCA"),  Intermediate Jet Trainers  Light Utility Helicopters ("LUH")	Electronic Warfare	• Surveillance and intelligence gathering ("SIGINT")  Airborne Radar Warning Receiver  • Further divided into COMINT and ELINT
Communicati ons, ATEs and Satellites	<ul> <li>Underwater electronics / Communications / Other Systems</li> <li>Automated Test Equipment (ATE)</li> <li>Small and Nano Satellites</li> <li>Oceanography Product</li> <li>Automated Test equipment for INS</li> </ul>	Radars	Surveillance radars Weather radars Coastal Surveillance Radar

Shikra

### **Over Last Three Decades**





Launch pad countdown system

Developed a Fire

Control System for



Fixed Wing Cockpit Displays



TERLS Tracking Radar



C-Band Tracking Radar



Wind Profile Radar

Designed and developed

complete Radar Capability




Micro Satellite Designed wide open RWR and **ELINT** for airborne platforms



- Initiated expansion of manufacturing facility with doubling of available floor area
- Building of capacity to handle large and heavy equipment and integration of large radars and mobile EW systems, satellite integration facility

Developed Glass Cockpit







- · Upgradation of Tracking Radars
- Developed RF and Microwave capabilities allow entry to building complete systems



RF & Microwave Products



Coastal Surveillance Radar (Dept. of Space)



Scan receiver





Data Patterns has a long history

of association with India Space

a Nano Satellite which was

Developed **EW receivers**,

**Satellite and Ground Station** 

deployed in 2017.

Organization. Data Patterns built

Monitoring Receiver 1

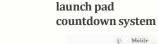
V/UHF Search Receiver



Precision Approach Radar



Expanding capacity



Brahmos

Designed &

developed the

2001



system for the

BrahMos

25

### A De-Risked Business Model



### **Developmental Contracts**

**DRDO** 

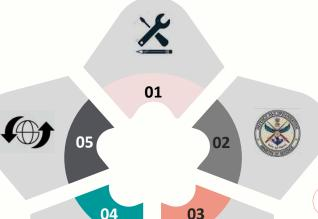


**Defence PSU** 

**Exports / Offsets** 

Available Products / **Systems** 

Radars, Electronic Warfare, Fire control systems, Avionics, Missile Seekers. Communications, Small satellites Projects leads to Production / Repeat requirements Programs leads to Annuity requirements



**MoD Tenders** 

Available Products / **Systems** Partnership with **OEM** 



Requirements is for large numbers and longer timeframe

### **Civilian Requirements**

Satellites and Wind profile radars

Ability to build nano satellites

Wind profile radar similar to the radar developed by our company is now required by government meteorological department in the civilian space

**Indian Defence Eco-system** 03

Platform / **Weapon System Development** 

- Develop Sensors,
  - In-house
  - In partnership with OEM

Electronics, Avionics





#### Focused on in-house development led by innovation and design and development efforts



**Building complete systems from the building blocks** and sub-systems already developed



Partner with customers through the life cycle of a product, from conception till deployment and thereafter



**450+ engineers**, most of whom have served in design and development departments

Track record of utilizing pre-developed building blocks and sub-systems in the development of complete systems

- Military grade processor modules,
- Cockpit displays,
- Actuator controllers for missiles and torpedoes,
- > Flight control computers,
- Digital receivers and
- Up/Down converters for

Present programmes with building blocks Designed & Developed by Data Patterns...

- ➤ Airborne phased array radar
- > Frequency hopping radio relays
- ➤ Next generation EW products
- Integrated EW solution for national security



 $\ldots$  along with "Future Ready" products already designed and developed by the company

#### Key Products manufactured and delivered by Data Patterns

S.No	Product(s)	Details				
1	Monopulse RF Seeker	Delivered prototypes to DRDO				
2	X-Band Doppler Weather Radar	Prototype installed in Chennai for meteorology department				
3	205MHz Wind Profile Radar for CUSAT	or Installed at Cochin for a government owned university				
4	Radar for Naval Utility Helicopter	Prototype delivered to LRDE				
5	A Next-Generation Software Defined Radio for fighter aircrafts	Prototype developed for DEAL				
1 6	A Next-Generation Radar Warning Receiver for fighter aircrafts	Prototype developed for DLRL				
7	A Next-Generation COMINT	Prototype developed for DLRL				
8	Precision Approach Radar	Delivered to AF				
9	Nano Satellite	Being delivered to industry				
10	Power PC Card	190 nos delivered to HAL				
11	WBLRU	Delivered to DRDO				

### **Servicing Marquee Clients**



#### Marquee customers in the Indian defence & aerospace ecosystem

#### **Government Departments**

Ministry of Defence



Indian government space organisation

#### **Indian DPSU**





#### **SEUR** HAL

#### **Others**



#### History of business continuity & reliable product service for marquee customers



Supplying products to Indian govt. space org. for 20+ years; which continue to be under AMC Products supplied to BrahMos operational from 2006



### Invest in product development ensuring continuity of business

Developed cockpit displays for LUH, which has potential to generate additional annuity revenues from the new units



### Products form critical components

Launch systems for ground based BrahMos missile launcher, "take me home" displays for the Tejas



## Supply of products to prestigious defence projects in India

Like LCA, the HAL Dhruv, LUH and the BrahMos missile programme

### Led by a Highly Reputed and an Experienced Management Team





**Mr. Srinivasagopalan Rangarajan** *Promoter, Chairman & Managing Director* 

- Over 3 decades of experience in business development, corporate affairs, finance and marketing
- B.Tech in Chemical Engineering from University of Madras,
   M.S from IIT, Madras



**Ms. Rekha Murthy Rangarajan** *Promoter. Whole Time Director* 

- Over 2 decades of experience in administration, facility maintenance, HRD, process engineering and special projects
- B.A from Bangalore University, M.A in applied Psychology from Madras University



**Mr. Vijay Ananth K**Whole Time Director, COO and Chief
Information Security Officer

- Over 2 decades of experience in software engineering and product management
- BCS from Manomanian Sundaranar
   University and Masters degree in computer
   applications from the University of Madras
- Associated with Data Patterns 20+ years



**Mr. Venkata Subramanian Venkatachalam** *Chief Financial Officer* 

- Over 2 decades of experience in finance sector
- B.Com from Madurai Kamaraj University, Member of ICAI
- Associated with Data Patterns 20+ years



Mr. Desinguraja Parthasarathy Chief Technology Officer

- 32 years experience in product development
- B.E from University of Madras
- Associated with Data Patterns 30+ years



Mr. Thomas Mathuram Susikaran

SVP - Business Development

- 21 years of experience in Business Development and marketing
- B.E from Madurai Kamaraj University and a Masters' degree of tech in electrical engineering, IIT – Madras
- Associated with Data Patterns 20+ years



#### Mr. Prakash R

Company Secretary and Compliance Officer

- >10 years of secretarial and legal expertise in listed entities
- Post Graduate Law Professional and Member of ICSI
- Joined Data Patterns in 2023

### **Well Rounded and Diverse Board**





Mr. Prasad Raghava Menon

Non-executive, Independent Director

- Served as Managing Director of Tata
   Chemicals Ltd and Ex-Tata Power Company
   Ltd.
- Bachelor's degree from IIT, Kharagpur



Mr. Sowmyan Ramakrishnan

Non-executive, Independent Director

- Ex-Executive Director and CFO of Tata Power.
- Bachelor's degree in technology (mechanical engineering) from IIT-M and a PG Diploma in Business Administration from IIM-A and M.A from Department of Oriental Studies and Research



Mr. Vadlamani Venkata Rama Sastry

Non-executive, Independent Director

- Retired Chairman and M.D of Bharat Electronics Limited and ex-Executive Director of Centre for Development of Telematics
- B.Sc and B.E in electronics and communication from Andhra University



Ms. Anuradha Sharma

Non-executive, Independent Director

- Founder of H.R. Practice Private Limited.
- Directorship in Gokaldas Exports
   Limited and Peopable Advisory
   Services Private Limited
- Graduate from Xavier School of Management



#### Mr. Mathew Cyriac

Nominee Director

- 23 years of experience in investment banking and private equity.
- Previously associated with Blackstone Advisors, Bank of America, DLJ Merchant Banking Partners and Credit Suisse
- Bachelor's degree in technology (mechanical engineering) from Anna University and Post graduate diploma in management from IIM-B (gold medalist)





## **Appendix**



## **Historical Statement of Profit and Loss**

Particulars (Rs. Mn)	FY21	FY22	FY 23	H1FY24
Revenue from Contract with Customers	2,239.5	3,108.5	4,534.5	1980.0
Other Income	26	39.6	92.2	224.5
Total Revenue	2,265.5	3,148.1	4,626.7	2204.5
Expenses:				
a) Cost of materials consumed	629.78	915.9	1,941.4	886.0
b) Changes in inventories of FG, WIP and SIT	74.25	-55.2	-232.3	-228.0
c) Employee benefits expenses	484.21	623.5	794.9	486.5
d) Finance cost	145.02	109.9	77.4	39.8
e) Depreciation / Amortization	55.52	66.3	84.5	59.5
f) Other expenses	131.38	213.9	312.4	149.2
Total Expenses	1,520.2	1,874.3	2,978.3	1393.0
Profit before tax	745.34	1,273.8	1,648.4	811.5
Tax expense	189.63	334.1	408.4	215.3
Profit(Loss)for the period	555.71	939.7	1,240.0	596.2
Other Comprehensive Income	-9.56	-11.5	-10.2	1.6
Total Comprehensive Income for the year	546.15	928.2	1,229.8	597.8
PAT Margin %	24.53%	30.23%	27.35%	30.20%
EBITDA	919.4	1,409.9	1,718.1	686.0
EBITDA margin%	41.10%	45.33%	37.89%	34.60%
Return on Net Worth	30.70%	24.01%	14.24%	14.4%
Total Debt	332.21	67.7	7	0
Debt to Equity	0.16	0.01	0.00	0



## **Historical Balance Sheet**

Particulars (Rs. Mn)	Mar-21	Mar-22	Mar-23	Sep-24	Particulars (Rs. Mn)	Mar-21	Mar-22	Mar-23	Sep-24
ASSETS					EQUITY AND LIABILITIES				
Non-current assets					Equity	17.0	103.8	112.0	112.0
(a) Property, Plant and Equipment	292.1	441.6	912.5	996.3	(a) Share capital				
(b) Capital Work in Progress		173.0	13.5		(b) Other Equity	2,060.7	5,641.3	11,558.8	11,904.5
					Total equity and liabilities Liabilities	2,077.7	5,745.1	11,670.8	12,016.5
(c) Intangible Assets	5.6	13.5	20.0	19.2	Non-current liabilities				
(d) Right of Use Assets	34.4	19.7	187.9	197.4	(a) Financial Liabilities				
(e) Other Financial Assets	340.7	1,220.4	838.7	771.9	(i) Borrowings	97.7	7.3	2.6	
	0 10.7	1,220.1	000.7	7,11,	(ii) Lease Liabilities	24.4	11.1	4.3	16.2
Total non-current assets	672.8	1,868.2	1,997.7	1,984.8	(b) Provisions	85.2	111.6	102.5	105.8
Current assets					(c) Deferred Tax Liability (Net)	8.1	-		9.7
(a) Inventories	737.5	1,197.7	1,929.5	2,560.6	(d) Other Non Current liabilities	273.7	157.0	1,306.8	95.9
(b) Financial Assets					Total non-current liabilities	489.0	287.0	1,416.2	227.6
(i) Investment			556.8	2,460.4	Current liabilities (a) Financial Liabilities				
(ii) Trade receivables	1,559.4	1,983.1	3,824.8	3,450.9	(i) Borrowings	234.5	60.4	4.6	
(iii) Cash and cash equivalents	88.1	1,770.8	2,147.8	639.4	(ii) Trade payables	120.0	381.5	430.6	402.8
(iv) Other Bank Balances			3,297.5	2,933.5	(iii) Other Financial Liabilities	40.1	220.7	118.0	73.4
					(iv) Lease Liabilities	15.2	13.2	13.4	10.8
(iv) Other Financial Assets	51.0	88.6	211.5	189.9	(b) Other current liabilities	246.4	226.8	664.4	1,983.9
(c) Other current assets	177.3	158.3	379.7	526.5	(c) Provisions	9.6	7.2	31.4	31.0
Total current assets	0.640.0	E 400 E	40.054.5	40.564.0	(d) Current tax Liabilities	51.3	124.8	-	-
	2,613.2	5,198.5	12,351.7	12,761.2	Total current liabilities	717.0	1,034.6	1,262.4	2501.9
TOTAL ASSETS	3,283.7	7,066.7	14,349.4	14,746.0	TOTAL EQUITY AND LIABILITIES	3,283.7	7,066.7	14,349.4	14,746.0

### **Historical Cash Flow**




Particulars (Rs. Mn)	FY20	FY21	FY22	FY23	H1FY24
Net Profit before tax	284.7	745.2	1,273.8	1,648.4	811.5
Adjustments for:					
Add: Depreciation	54.6	55.7	66.3	84.5	59.5
Add : Interest And Finance Charges	133.4	145.0	109.9	77.4	39.8
Add : Liquidated Damages (LD) Written Off	-	-	12.8	44.6	2.3
Add: Unrealised Forex Gain/Loss	-	-	3.9	11.3	
Less: Profit on sale of assets	-1.8	-1.2	-	-	
Less: Profit/Loss on sale of Mutual Funds	-	-	-	-8.0	-6.24
Less: Interest Income	-25.6	-22.2	-39.8	-84.2	-161.0
Others					8.0
Operating Profit Before Working Capital Changes	445.3	922.5	1,426.9	1,774.0	697.7
Adjustments For Working Capital Movements :	-282.4	-183.7	-621.4	-1,412.2	-213
Cash Generated From Operations	162.9	738.8	805.5	361.8	484.7
Direct Taxes (Paid) /adjusted	-28.4	-189.8	-283.6	-534.2	-274.4
Net Cash flow From Operating Activities (A)	134.5	549.0	521.9	-172.4	210.0
Cash Flow From Investing Activities (B)	14.0	-27.5	-1,197.7	-3,831.6	-1,413.8
Cash Flow From Financing Activities (C)	-136.5	-448.6	2,358.6	4,381.0	-304.6
Net Increase in Cash & Cash Equivalents (A+B+C)	12.0	72.9	1,682.8	377.0	-1,508.4
Cash & Cash Equivalent At The Beginning Of The Year	3.1	15.1	88.0	1,770.8	2,147.8
Cash & Cash Equivalent At The End Of The Year	15.1	88.0	1,770.8	2,147.8	639.4

# Core groups or departments for design and development of products



#### **Total Employee Strength**



#### 825+ qualified Engineers out of 1277

Our senior members in hardware, design and development have been with us for more than **15 years** 

Group/Department	Responsibility / Scope
Hardware Development Department	Design and development of all types of high-end and complex electronics modules and building blocks. Includes Single board computers, Field Interface modules, Communication Modules, Custom I/O Modules, Mezzanine modules, Signal conditioning modules etc.
Software Development Department	Design and development all types of embedded, real-time and application software. Includes devices drivers, Operating system porting, real-time data transfer, GUI application for various Operating systems and hardware.
Mechanical Engineering Department	Design and development of all types of mechanical packaging, big structure systems and jigs and fixtures. Incudes standard ATR chassis, heat spreaders, structural and thermal analysis etc.
CAD / CAM Group	PCB schematics, Artwork, signal analysis, power analysis, electrical wiring, all modules/systems performance, and maintenance statistics like MTBF etc. Includes up to 26 Layer PCB design, hybrid electrical interface design etc
Algorithm Development Group	Design and development of various domain algorithms for RADAR, Electronic Warfare, Communication waveform etc. Uses all types of algorithm development including mathematical modelling, statistical modelling, feedback modelling etc.
Radio Frequency Modules Group	Design and development of all types of RF modules and sub-systems.  Includes simple RF receiver/exciter, filters, upconverters/downconverters, synthesizers etc.

Group/Department	Responsibility / Scope
DOMAIN Systems Groups	Design and Development of product verticals as a system. Including RADAR, EW, Communication, ATEs, Fire-control systems, Satellite, Avionics etc.
Production Department	All the products are functionally and environmentally tested by this department. Includes testing of modules and sub-systems, wiring, mechanical assembly, and integration etc.
Electronics Manufacturing Services (EMS)	Fabrication of all electronics modules. Including automated pickn-place, manual soldering, conformal coating etc.
Harnessing Group	Fabrication of all types of cable harness including internal wiring, external interface wiring, testing of cables for continuity, impedance etc.
Mechanical Integration Group	Assembly and integration of all types of mechanical parts. Including various types like LRU assembly, board assembly, system assembly, system integration etc.
Project Management Group	Responsible for Delivering all the orders both internal and external. Vertical integration of groups and product development responsibilities. Includes all types of projects from simple module delivery to full system delivery.  Utilizes, project plan, metrics, GANNT charts, budgeting and control, optimal execution methods etc

### **Defence modernization programmes**





#### Arudhra Radar

- Expected to supply ~55 units of AGRU/ Arudhra radar
- Likely to generate revenues in the next 3-4 years based on the requirement projection of IAF



#### Light weight EW requirements

 EW capability will help in supplying products for Light weight EW products which have a heavy requirement in mountainous borders as they are not adequately covered, and the same has been prioritised due to the increased geo-political tension



#### **Ashwini LLTR**

- Partner in development of these radars as a single vendor incl. TR modules, AGRU, signal processor, etc
- Expected to realise revenue between \$10-30 million in the next few years.



#### Airborne surveillance radar

 Has delivered an airborne surveillance radar (all of the hardware) to LRDE which is expected to be flight tested in the next few months and will be likely inducted in Navy's Dornier upgrade and new helicopter programmes



#### Dharashakti programme

- Has received single vendor orders from DLRL for development and supply of all of the COMINT search receivers, Direction Finder & Monitoring receivers.
- In a position to be an OEM for the entire receiver systems with likely revenues of \$ 50 million on complete execution



#### **Radar Warning Receivers**

 Also a part of the Radar Warning Receivers for the Airborne Early Warning System ("AEW &C") to DLRL which has been fitted on the Embraer early warning radar developed by Centre for Air Borne System ("CABS")



#### MI 17 Upgrades, Dornier Upgrades, Aerostat upgrades,

 Expertise gained in the Dharashakti project would also position to cater for airborne COMINT and ELINT equipment for various upgrades of any new rotary wing programmes



### Next Gen completely wide open for LCA Mk IA and Sukhoi 30 platforms

- Likely to deliver Next Gen completely wide open for LCA Mk IA and Sukhoi 30 platforms subject to flight testing.
- After flight testing, these can be fitted on the 83 LCA MK IA on order as well as the Sukhoi 30 upgrades (approximately 270 numbers), attack helicopters, etc.

# Indian defence and aerospace industry is rapidly evolving into a self-sustaining one



#### Competition at two levels for Data Patterns

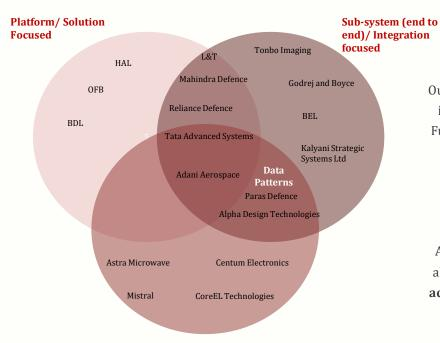


During **development stage** in DRDO requirements **from small and medium size companies** building custom solutions and/or integrating solutions around imported COTS products



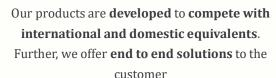
From large corporates offering complete systems, often under a partnership with International OEMs, for products and programmes directly procured by the Indian government space organization

#### Indian defence suppliers - Anticipated Future Positioning



**Subcomponents focused** 

## We are poised to take up emerging opportunities





Ability to offer wide range of products. We also have strong and balanced capabilities across 12 defence and aerospace segments



## **Thank You**

For further information, please get in touch with:

Monali Jain monali@GoIndiaadvisors.com M:+91 7597304020

Sheetal Khanduja <u>sheetal@GoIndiaadvisors.com</u> M:+91 9769364166



